


Corrugated and sandwich roof | insertion system



Insertion system with modules installed in portrait



Easy, stable and flexible

- components usable across different roof types
- C-rail also acts as a cable channel
- mounting modules in portrait or in landscape
- insertion rail in blank and black anodized color matching the module

product variants

C-rail for various spans


- also suitable for sandwich and trapezoidal metal roofs
- stock screws for wooden and steel purlins
- stock screws for wood avaiable in M10 and M12

Your benefits

- high-end installation aesthetics and timeefficient mounting thanks to insertion technology
- completely pre-assembled stock screws with centric load distribution
- big span lengths possible (C-rail 71-2 / C-rail 95-3)
- tension-free and floating module mounting



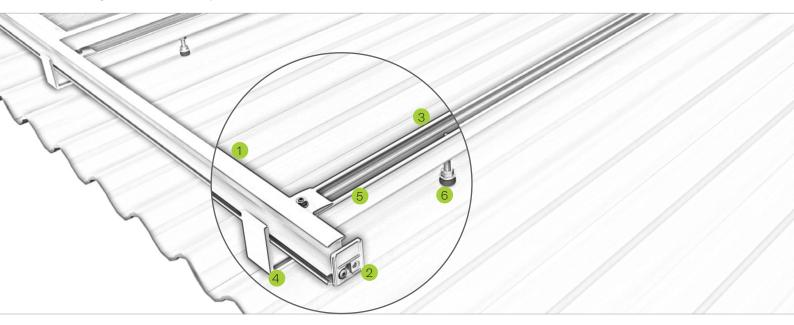




C-rail as cable channel

Fixation insertion rail to C-rail

novotegra | insertion system



Pic Designation



Insertion rail

- insertion rails in blank/black anodized for frame heights
- tension-free and floating module mounting



Edge stop

- color-coordinated with the insertion rail
- · prevents modules from slipping out



C-rail

- available in different strength and lengths
- · can be stepped on throughout installation



End cap

- for optically tidy rail ends
- · color-coordinated with the rail



Cross-rail connector

- safe connection due to force and form closure
- completely pre-assembled



Stock screw

- high load capacity due to centric load distribution
- · completely pre-assembled



Fixation insertion rail to C-rail



Rail connector insertion rail

Mounting video











novotegra GmbH Eisenbahnstraße 150 | 72072 Tübingen | Deutschland Tel. +49 7071 98987-0, info@novotegra.com www.novotegra.com

> Subject to changes and errors excepted. Last updated: April 2021 / TP



